



Infrared CO2 Sensor Module (Model: MH-Z19E)

User's Manual

(Version 1.0)

Issue Date. 2021.10.11

Zhengzhou Winsen Electronics Technology Co., Ltd
ISO9001 Certificated Company



Statement

This manual's copyright belongs to Zhengzhou Winsen Electronics Technology Co., LTD. Without the written permission, any part of this manual shall not be copied, translated, stored in database or retrieval system, also can't spread through electronic, copying, record ways.

Thanks for purchasing our product. In order to let customers use it better and reduce the faults caused by misuse, please read the manual carefully and operate it correctly in accordance with the instructions. If users disobey the terms or remove, disassemble, change the components inside of the sensor, we shall not be responsible for the loss.

The specific such as color, appearance, sizes &etc., please in kind prevail.

We are devoting ourselves to products development and technical innovation, so we reserve the right to improve the products without notice. Please confirm it is the valid version before using this manual. At the same time, users' comments on optimized using way are welcome.

Please keep the manual properly, in order to get help if you have questions during the usage in the future.

Zhengzhou Winsen Electronics Technology CO., LTD.



MH-Z19E NDIR CO2 Module

Profile

MH-Z19E NDIR infrared gas module is a common type, small size sensor, pins type or terminal type, using non-dispersive infrared (NDIR) principle to detect the existence of CO2 in the air, with good selectivity, non-oxygen dependent and long life. Built-in temperature compensation; and it has UART output and PWM output. It is developed by the tight integration of mature infrared absorbing gas detection technology, precision optical circuit design and superior circuit design.



Applications

*HVAC refrigeration *Air cleaner device
*Indoor air quality monitoring *Smart home
*Ventilation system *School

Main Features

- *High sensitivity, low power consumption
- *Good stability
- *Temperature compensation, excellent linear output
- *Multiple output modes: UART, PWM
- *Long lifespan
- *Anti-water vapor interference, anti-poisoning

Main parameters Table 1.

Model No.	MH-Z19E		
Detection Gas	CO2		
Working voltage	5.0±0.1V DC		
Average current	< 40mA (@5V power supply)		
Peak current	125mA (@5V power supply)		
Interface level	3.3 V (Compatible with 5V)		
Detection Range	400~10000ppm(optional, see table2.)		
Output signal	Serial Port (UART) (TTL level 3.3V)		
	PWM		
Preheat time	1 min		
Response Time	T ₉₀ < 120 s		
Working temperature	-10 ~ 50 °C		
Working humidity	0 ~ 95% RH (No condensation)		
Storage temperature	-20~60 °C		
Weight	5 g		
Lifespan	> 10 years		



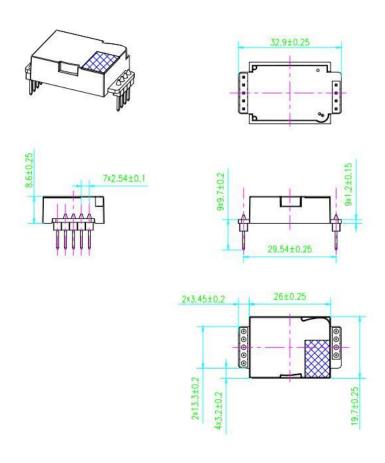
Fig2.Terminal



Detection range and accuracy Table 2.

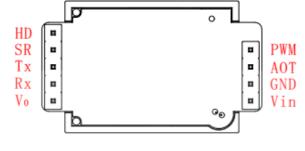
Detection Gas	Formula	Detection Range	Resolution	Accuracy
Carbon CO2	400~2000ppm	1ppm	± (50ppm+5% reading	
	400~5000ppm			
Dioxide		400-10000ppm		value)

Dimensions (Pins type)



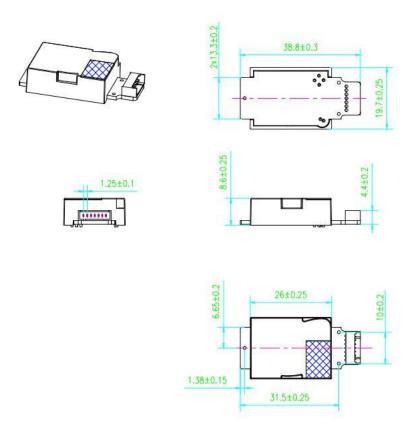
Pins connection type table3.

Pin	Pin Definition	
Vin	Positive pole of power (Vin)	
GND	Negative pole of power (GND)	
PWM	PWM	
Hd	HD(zero point calibration, low level	
	lasting for over 7s is effective)	
Rx	UART(RXD)TTL Level data input	
Тх	UART(TXD)TTL Level data output	



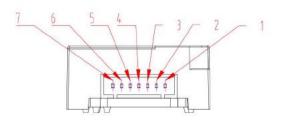


Dimensions (Terminal type)



Terminal connection type

Pin	Terminal Pin Definition		
Pin 4	Vin Power In		
Pin 3	GND		
Pin 2	Reserved		
Pin 7	PWM		
Pin 1	HD(zero point calibration, low level		
	lasting for over 7s is effective)		
Pin 5	UART(RXD)TTL Level data input		
Pin 6	UART(TXD)TTL Level data output		



Terminal Connection Version

Cautions

- Please avoid the pressure of its optical chamber from any direction, during welding, installation, and use.
- When placed in small space, the space should be well ventilated, especially for diffusion window.
- The module should be away from heat, and avoid direct sunlight or other heat radiation.
- The module should be calibrated termly, the suggested period is no longer than 6 months.
- Do not use the sensor in the high dusty environment for long time.



- To ensure the normal work, the power supply must be among $5.0V \pm 0.1V$ DC rang, the power current must be not less than 150mA. Out of this range, it will result in the failure of the sensor. (The concentration output is low, or the sensor cannot work normally.)
- During the zero-point calibration procedure by manual or sending command, the sensor must work in stable gas environment (400ppm) for over 20 minutes.
- Forbid using wave soldering for the sensor.
- When soldering with soldering iron, set the temperature to be $(350\pm5)^{\circ}$ C, and soldering time must be within 3 seconds.
- We suggest customers to use the way of soldering the socket and plugging/pulling the sensors for easier maintenance.

Zhengzhou Winsen Electronics Technology Co., Ltd

Add: No.299, Jinsuo Road, National Hi-Tech Zone,

Zhengzhou 450001 China **Tel:** +86-371-67169097/67169670

Fax: +86-371-60932988

E-mail: sales@winsensor.com
Website: www.winsen-sensor.com